## **Section A:**

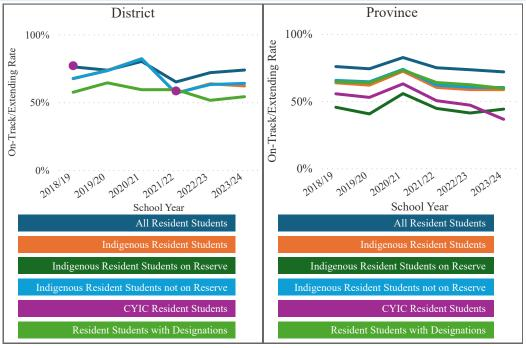
# Reflecting on Student Learning Outcomes

## Intellectual Development

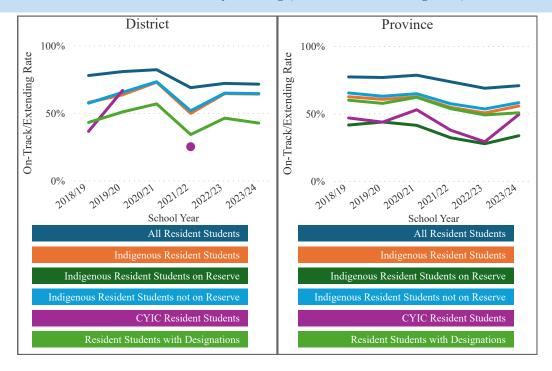
### **Educational Outcome 1: Literacy**

Measure 1.1: Grade 4 & Grade 7 Literacy Expectations

# Grade 4 FSA Literacy/Reading (On-Track / Extending Rate)

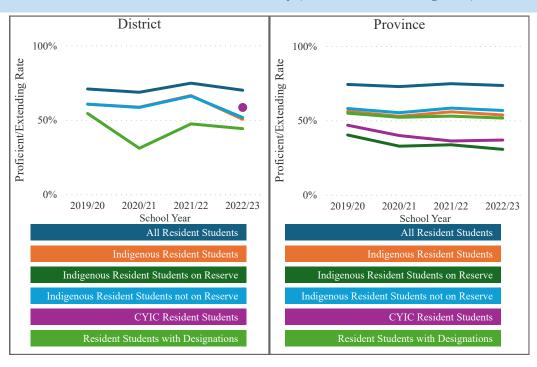


#### **Grade 7 FSA Literacy/Reading (On-Track / Extending Rate)**



Measure 1.2: Grade 10 Literacy Expectations

#### **Grade 10 Grad Assessment Literacy (Proficient / Extending Rate)**

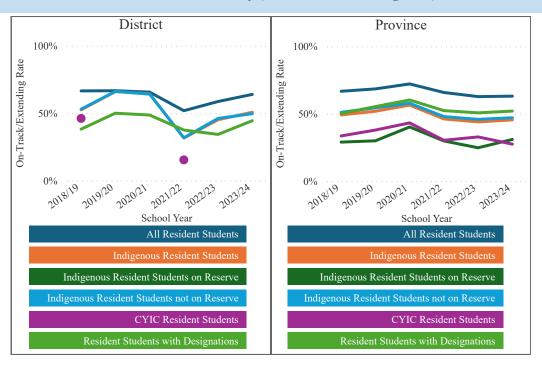


# Analysis and Interpretation Outcome 1: Literacy

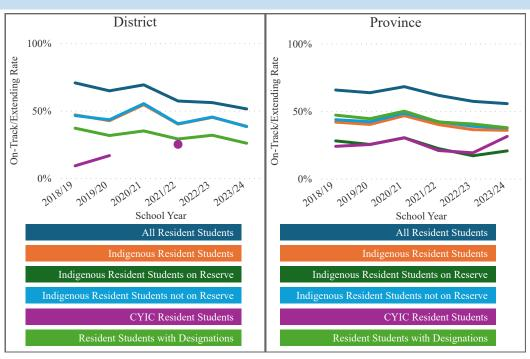
### **Educational Outcome 2: Numeracy**

Measure 2.1: Grade 4 & Grade 7 Numeracy Expectations

#### **Grade 4 FSA Numeracy (On-Track / Extending Rate)**

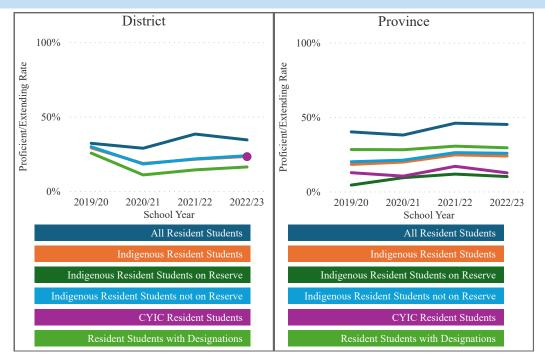


#### **Grade 7 FSA Numeracy (On-Track / Extending Rate)**



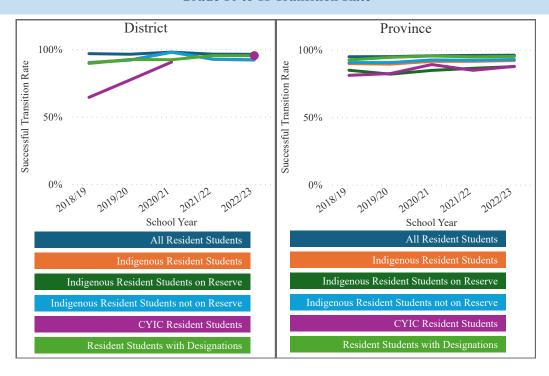
Measure 2.2: Grade 10 Numeracy Expectations

#### **Grade 10 Grad Assessment Numeracy (Proficient / Extending Rate)**

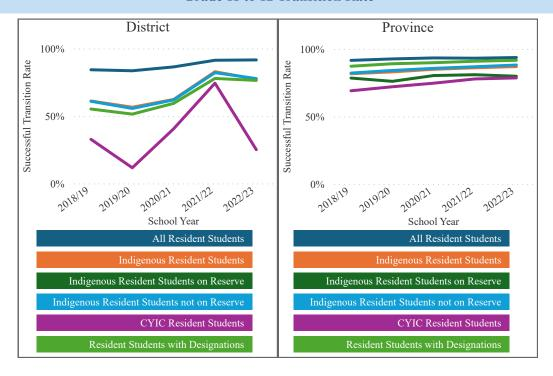


Measure 2.3: Grade-to-Grade Transitions

#### **Grade 10 to 11 Transition Rate**



#### **Grade 11 to 12 Transition Rate**



# Analysis and Interpretation Outcome 2: Numeracy

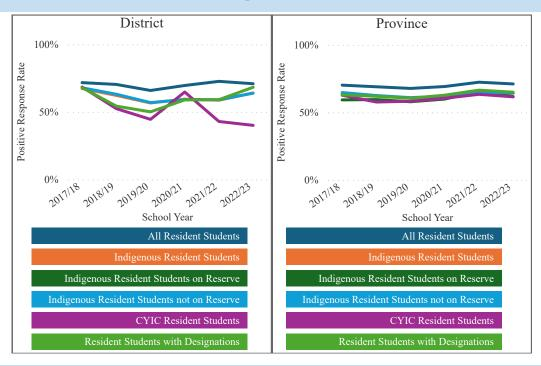
# Intellectual Development Summary

## Human and Social Development

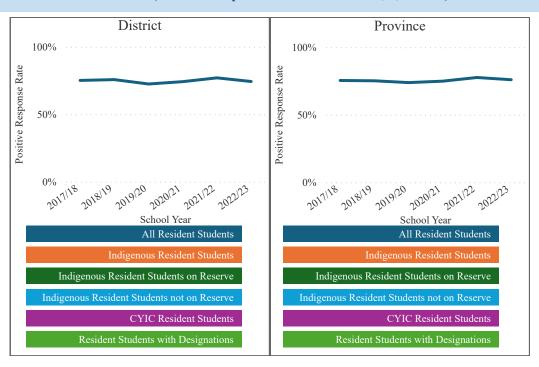
#### **Educational Outcome 3: Feel Welcome, Safe, and Connected**

Measure 3.1: Students Feel Welcome and Safe, and Have a Sense of Belonging at School

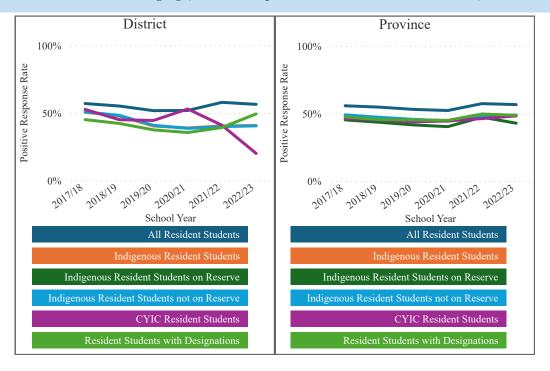
#### Feel Welcome (Positive Response Rate for Grades 4, 7, and 10)



#### Feel Safe (Positive Response Rate for Grades 4, 7, and 10)

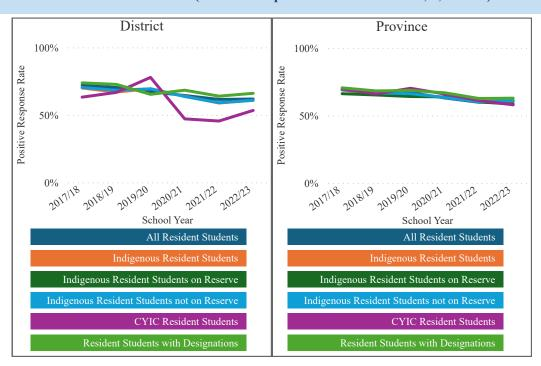


#### Sense of Belonging (Positive Response Rate for Grades 4, 7, and 10)



Measure 3.2: Students Feel that Adults Care About Them at School

#### 2 or More Adults Care (Positive Response Rate for Grades 4, 7, and 10)



### Analysis and Interpretation Outcome 3: Students Feel Welcome, Safe, and Connected

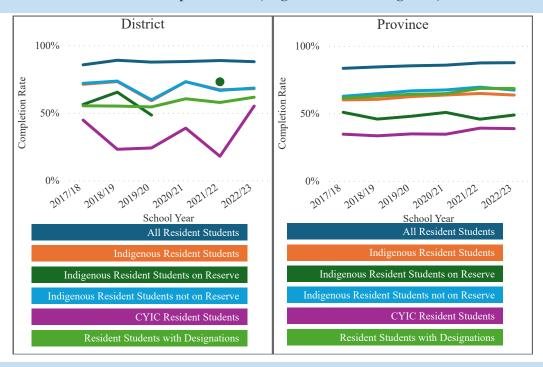
Human and Social Development Summary

## Career Development

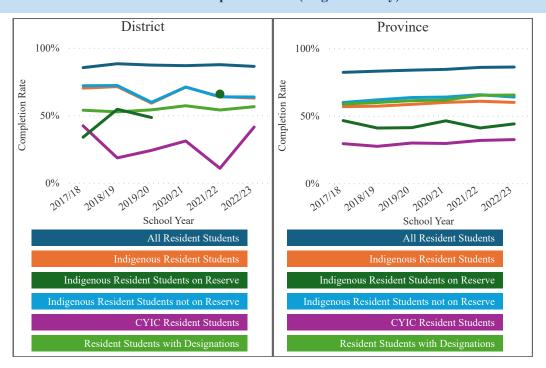
#### **Educational Outcome 4: Graduation**

Measure 4.1: Achieved Dogwood within 5 Years

#### 5-Year Completion Rate (Dogwood & Adult Dogwood)



#### 5-Year Completion Rate (Dogwood Only)

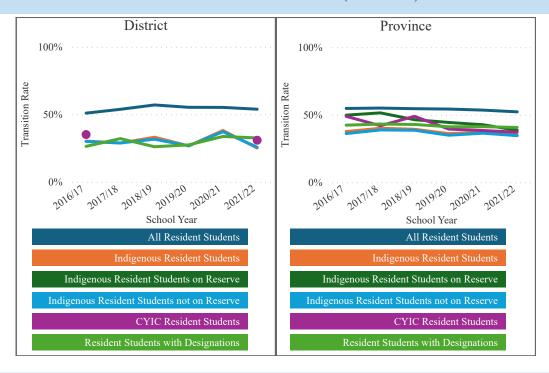


# Analysis and Interpretation Outcome 4: Graduation

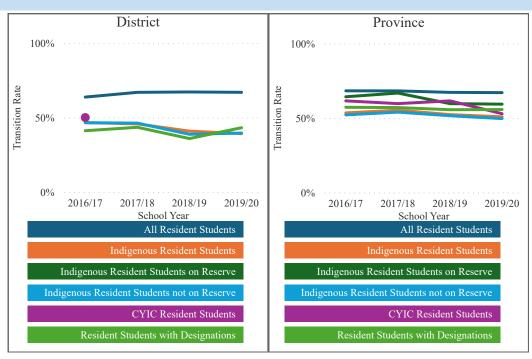
### **Educational Outcome 5: Life and Career Core Competencies**

Measure 5.1: Post-Secondary Transitions





#### Transition Rate to BC Public PSI (Within 3 Years)



# Analysis and Interpretation Outcome 5: Post-Secondary Transitions

# Career Development Summary